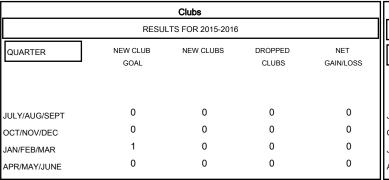


MONTHLY MEMBERSHIP PROGRESS REPORT

District 1 J

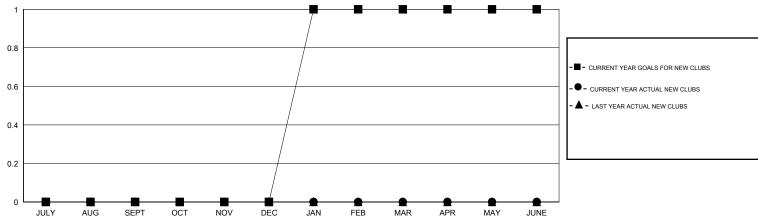
Results as of: 4/30/2016

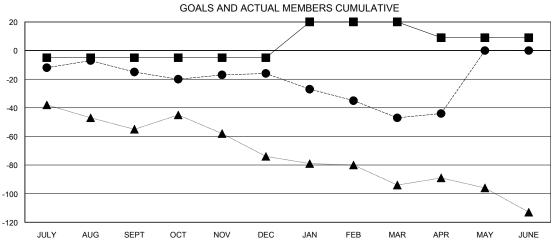
GMT: THOMAS MATNEY LOCATION ILLINOIS GMT CA 1



l			Members					
	RESULTS FOR 2015-2016							
	QUARTER	NEW MEMBER GOAL	CHARTER AND NEW MEMBERS ADDED	DROPPED MEMBERS	NET GAIN/LOSS			
	JULY/AUG/SEPT OCT/NOV/DEC	-5 0	44 42	59 43	-15 -1			
	JAN/FEB/MAR APR/MAY/JUNE	25 -11	47 16	78 13	-31 3			

GOALS AND ACTUAL NEW CLUBS CUMULATIVE





-■-	CURRENT YEAR GOALS FOR NEW				
MEMBERS					

- CURRENT YEAR ACTUAL MEMBERS

- ▲ - LAST YEAR ACTUAL MEMBERS

DROPPED CLUBS: 0	
DROPPED MEMBERS	
DECEASED	25
CLUB CANCELLED	0
OTHER	168
TOTAL	193

39 CLUBS OF 63 ADDED 1 OR MORE NEW MEMBERS	GENDER DISTRIBU MALE FEMALE	TION 1,842 (79.98%) 461 (20.02%)	
CLICK HERE FOR HEALTH ASSESSMENT DATA	FAMILY UNIT WIEWIBERS		191 90 101